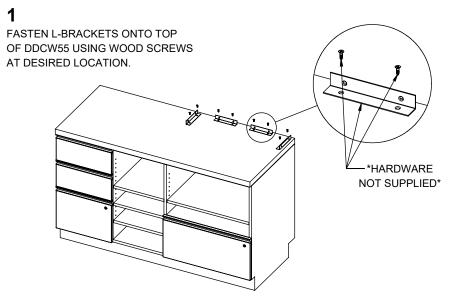
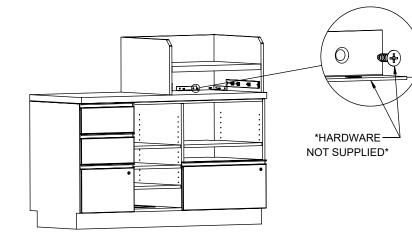
## **OPTIONS FOR MOUNTING DDRW28 TO DDCW55**

#### **USING L-BRACKETS:**



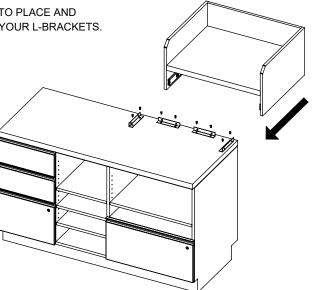
# 3

MOUNT DDRW28 TO L-BRACKETS USING WOOD SCREWS.



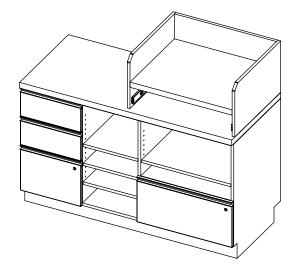
2

SLIDE DDRW28 INTO PLACE AND BUTT IT AGAINST YOUR L-BRACKETS.



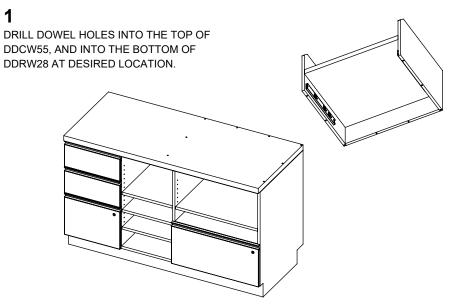
#### 4

ASSEMBLY IS NOW COMPLETE.



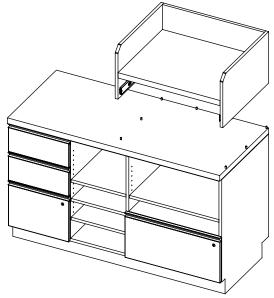
### **USING DOWELS:**

1



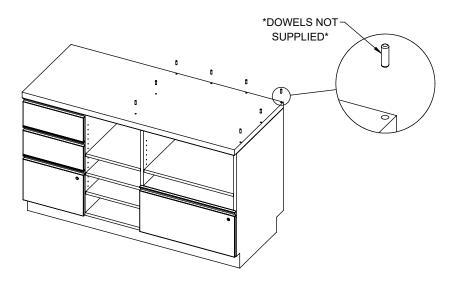
# 3

PUT DDRW28 IN PLACE ON TOP OF DDCW55 BY LINING UP THE DOWELS WITH THE DOWEL HOLES IN THE BOTTOM OF DDRW28.



# 2

INSERT DOWELS INTO THE HOLES ON DDCW55.



## 4

ASSEMBLY IS NOW COMPLETE.

